


There When it Matters Most.



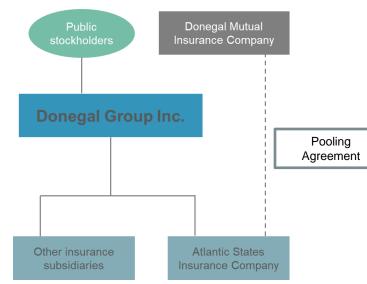
NASDAQ: DGICA/DGICB www.donegalgroup.com The Company bases all statements made in this presentation that are not historic facts on its current expectations. These statements are forward-looking in nature (as defined in the Private Securities Litigation Reform Act of 1995) and involve a number of risks and uncertainties. Actual results could vary materially. Factors that could cause actual results to vary materially include: adverse and catastrophic weather events, the Company's ability to maintain profitable operations, the adequacy of the loss and loss expense reserves of the Company's insurance subsidiaries, business and economic conditions in the areas in which the Company operates, interest rates, competition from various insurance and other financial businesses, acts of terrorism, the availability and cost of reinsurance, legal and judicial developments, changes in regulatory requirements, the Company's ability to integrate and manage successfully the insurance companies it may acquire from time to time and other risks the Company describes from time to time in the periodic reports it files with the Securities and Exchange Commission. You should not place undue reliance on any such forward-looking statements. The Company disclaims any obligation to update such statements or to announce publicly the results of any revisions that it may make to any forward-looking statements.

Reconciliations of non-GAAP data are included in the Company's news releases regarding quarterly financial results, available on the Company's website at <u>investors.donegalgroup.com</u>.



Donegal Group Inc. is an insurance holding company offering property and casualty insurance in 20 states.

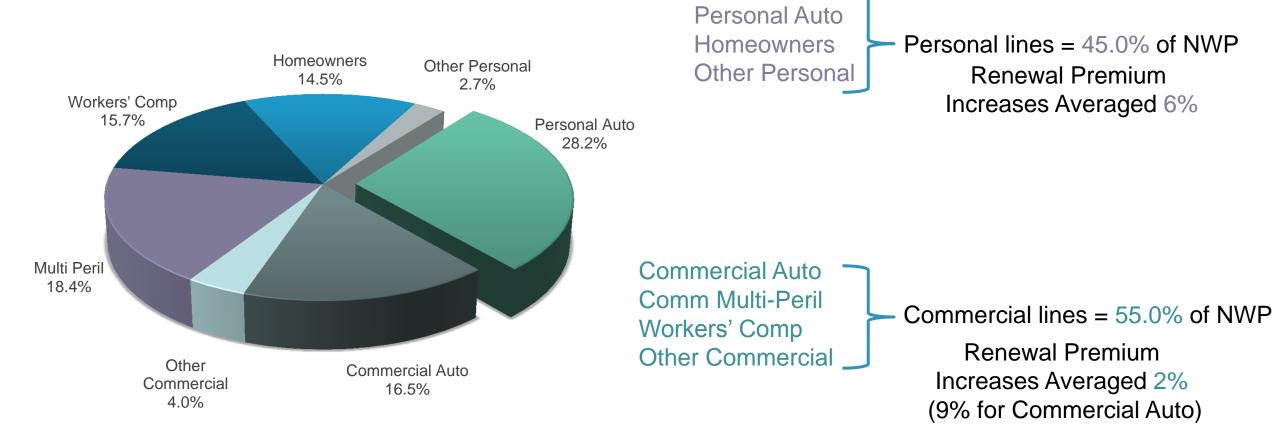
The Company offers full lines of personal products (~45% of total) and commercial products (~55% of total), including, commercial multi-peril, automobile, homeowners, workers' compensation, and other coverages.



(Detailed organizational chart included in Supplemental Information – see page 22)

NASDAQ: D	GICA/DGICB							
Corporate Headquarters	Marietta, Pennsylvania							
DGICA Share Description	23.0 million shares outstanding (Voting rights 0.1:1)							
DGICB Share Description	5.6 million shares outstanding (Voting rights 1:1)							
	At 6/30/2019	At 12/31/2018						
Cash and Investments	\$1.1 billion	\$1.0 billion						
Total Assets	\$1.9 billion	\$1.8 billion						
Total Shareholders' Equity	\$437.9 million	\$398.9 million						
Book Value Per Outstanding Common Share	\$15.34	\$14.05						
DGICA Annual Dividend Per Share	\$0.58	\$0.57						
Current Figures (DGICA)	At 8/31/2019							
Stock Price	\$14.43							
52 Week Range	\$12.42 - \$15.43							
Price to Book Value	0.94							

Net Written Premiums for First Half 2019 by Line of Business



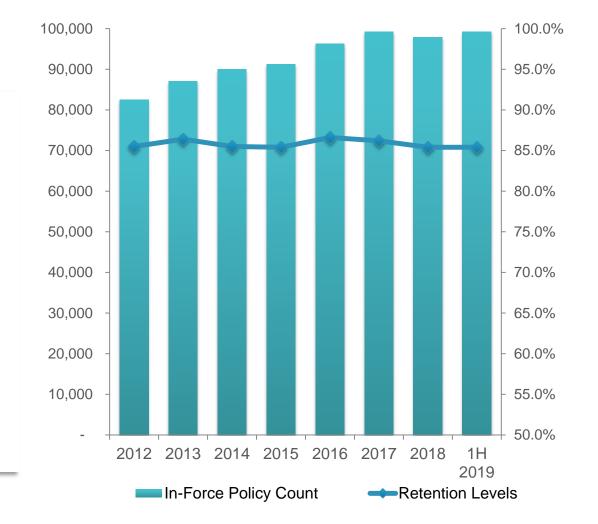


Solid Organ Commer	ic Growth in cial Lines	Sale of Banking Operations						
Net Income Improvement	Improving Cor Due to R Market Sha	ate and	Growth in Book Value					
Net income of \$27.8 million, or 99 cents per Class A share, for the first half of 2019, compared to a net loss of \$19.0 million, or 68 cents per Class A share, for the first half of 2018	Combined ratio of 1 half of 2019, compa the first hal	ared to 112.4% for	Book value per share of \$15.34 at June 30, 2019, compared to \$14.05 at year- end 2018					



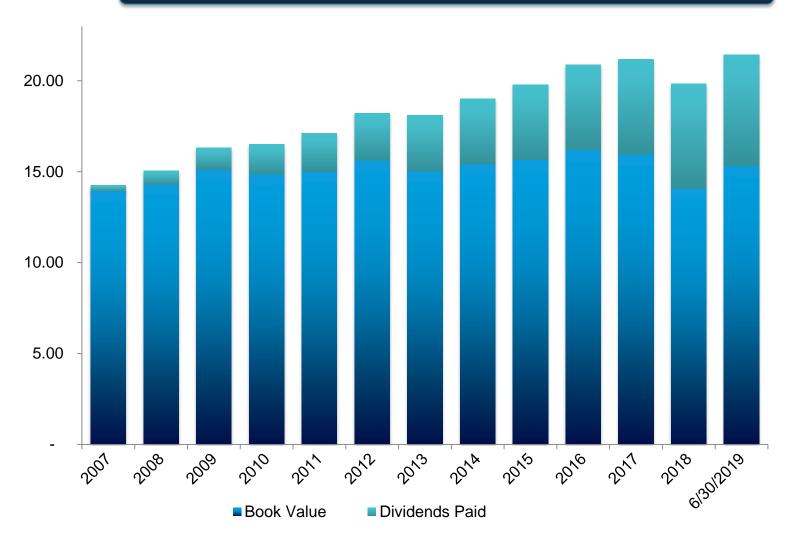
94.6% Commercial Lines Statutory Combined Ratio for the First Half of 2019

- ✓ Expand core Donegal products in newer regions
- ✓ Growth focus on accounts with premiums in \$10,000 to \$150,000 range
- Expand appetite within classes and lines already written:
 - Agency development
 - Add related classes
 - Appropriately use reinsurance
- ✓ Disciplined underwriting:
 - Expand use of predictive modeling
 - Large account reviews
 - Loss control





STRONG CAPITAL + SOLID PLAN TO DRIVE RESULTS



Book Value Plus Cumulative Dividends

- Rated A (Excellent) by A.M. Best
 - Debt-to-cash/investments of approximately 4%
 - Premium-to-surplus of approximately 2.0-to-1
- Dividend yield of 4.0% for Class A shares



Donegal: Where We've Been and Where We're Going

DEver

MATH



www.DonegalGroup.com

DGICA

DONEGAL Mutual

INSURANCE CO.

A A

USD in millions \$800 \$744 ■ Atlantic States ■ Southern ■ Le Mars ■ Peninsula ■ Sheboygan ■ Michigan \$729 \$700 \$682 \$629 \$579 \$600 8.2% CAGR in Net Premiums Written (6.7% organic) \$533 \$500 \$392 \$400 \$363 \$363 \$300 \$200 \$100 \$0 2008 2009 2010 2011 2012 2013 2014 2015 2016 2017 2018

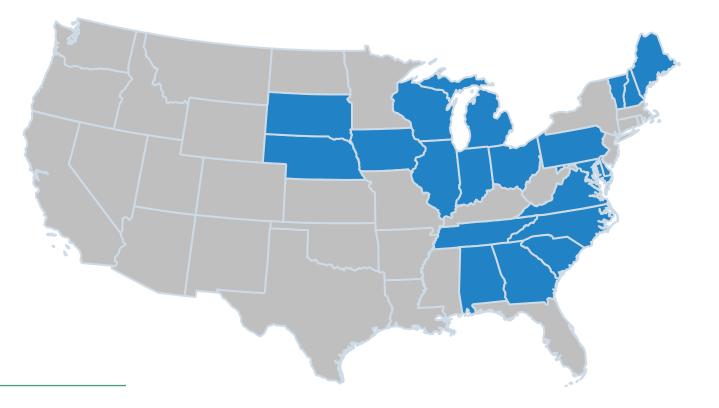


Net premiums written of \$744.0 million for the full year 2018, across 20 states in four operating regions – an increase of 2% compared to 2017



Acquisition Criteria

- Serving attractive geography
- Favorable regulatory, legislative and judicial environments
- Similar personal/commercial business mix
- Premium volume up to \$100 million





Ongoing Objectives

- Achieve top-three ranking within appointed agencies in lines of business we write
- Cultivate relationships with existing agencies to move writings to next premium tier
- Leverage "regional" advantages and maintain personal relationships as agencies grow and consolidate

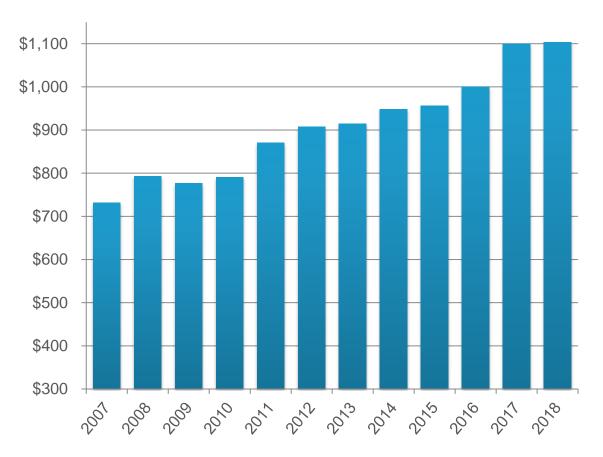
Continuing Focus on Commercial Lines Growth

- Emphasize expanded commercial lines products and capabilities in current agencies
- Appoint commercial lines-focused agencies to expand distribution in key geographies
- Strengthen relationships with agencies appointed in recent years



Direct Premiums per Employee

(USD in 000s)



- Current infrastructure can support premium growth
- Premiums per employee rising due to technology systems
- Claims system allows more rapid and efficient claims handling
- Mutual affiliation provides opportunities for operational and expense synergies
- Expense ratio of 32.9% and 31.6%, for full year 2017 and 2018, respectively



- Sustain pricing discipline and conservative underwriting
- Manage exposure to catastrophe/unusual weather events
- Link employee incentive compensation directly to underwriting performance
- Focus on rate adequacy and pricing segmentation
- Coordinated underwriting across all regions
- Increased utilization of data and analytics across the enterprise





Entering the Southwest

 In May 2017, Donegal Mutual completed the merger of Mountain States Mutual Casualty Company with and into Donegal Mutual. Donegal Mutual and its two insurance subsidiaries conduct business as the Mountain States Insurance Group in the Southwestern region.

Mountain States Insurance Group...

- is based in Albuquerque, New Mexico;
- offers commercial insurance products in New Mexico, Colorado, Texas and Utah.

A Future Growth Opportunity*

 The transaction represents a continuation of the acquisition strategy DGI and Donegal Mutual have shared over the past 30 years.



Member Companies of the Donegal Insurance Group

* DGI was not a party to the merger and receives no current financial benefit from the activities of the Mountain States Insurance Group.



Completed sale to Northwest Bancshares, Inc. in March 2019



DGI received proceeds valued at **\$55.5 million**

Realized gain of **\$12.7 million** recorded on sale

Utilization of Proceeds

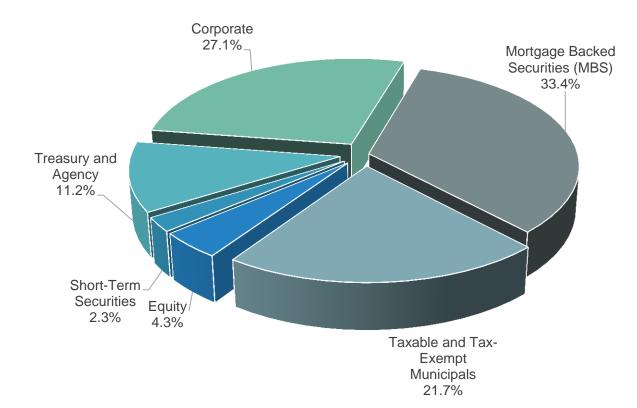
- Repaid \$25.0 million of line of credit borrowings
- Contributed \$17.0 million to bolster capital of subsidiaries
- Retained \$12.0 million to pay stockholder dividends

Sale represented culmination of successful strategy that began in 2000

Exit from banking allows full attention to insurance operations



\$1.1 Billion in Invested Assets (at June 30, 2019)



- 93.4% of portfolio invested in fixed maturities
 - Effective duration = 4.0 years
 - Tax equivalent yield = 2.8%
- Emphasis on quality
 - 69% AA-rated or better (6/30)
 - 80% A-rated or better (6/30)
- Liquidity managed through laddering

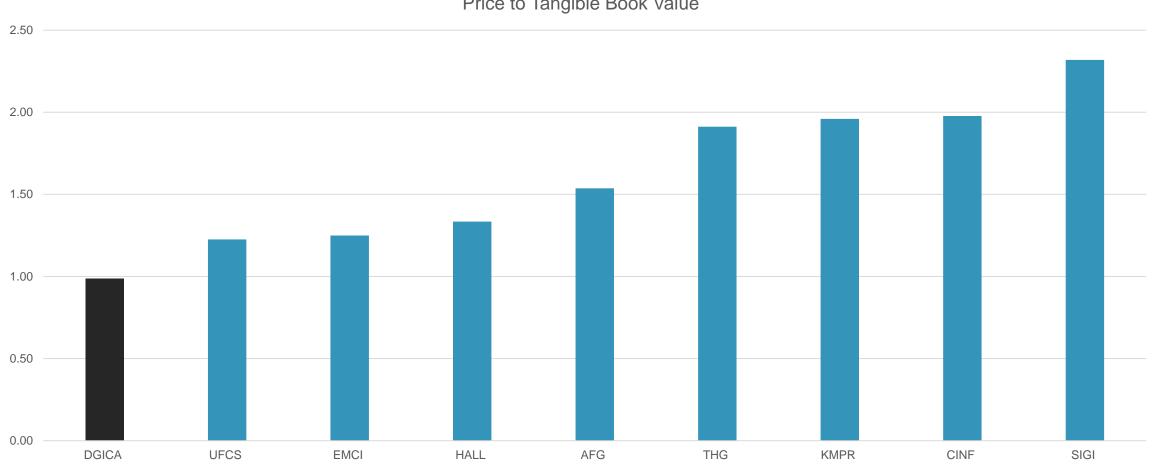


- Improve financial performance
- Utilize technology to improve operational efficiency
- Strategically modernize business to achieve operational excellence
- Enhance market position to compete effectively













- Well-established regional insurance carrier with a diverse book of business of both personal and commercial lines
- Emphasis on margin improvement
- Strength of brand and proven business strategies provide competitive advantages that enables the Company to deliver higher returns over time







DONEGAL FACTS AND FIGURES / CONTACT INFO

Analyst Coverage

KBW Boenning & Scattergood Dowling & Partners

Contact Information

Jeffrey D. Miller, Executive Vice President & Chief Financial Officer Phone: (717) 426-1931 E-mail: investors@donegalgroup.com Adam Prior Senior Vice President The Equity Group Inc. 800 Third Avenue, 36th Floor New York, NY 10022 (212) 836-9606 aprior@equityny.com

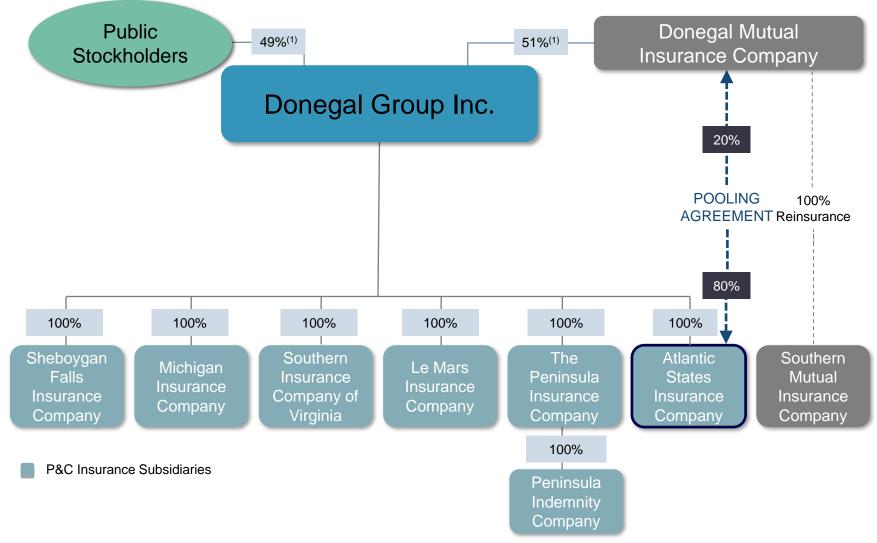
Top 25 Holders

##	Holder Name	Position
1	Donegal Mutual Insurance Co	9,851,025
2	Dimensional Fund Advisors LP	1,796,601
3	Nikolaus Donald H	1,249,162
4	BlackRock Inc	885,331
5	Kennedy Capital Management Inc	882,166
6	Old Republic International Corp	664,500
7	Philadelphia Trust Co/The	609,135
8	Renaissance Technologies LLC	530,209
9	Vanguard Group Inc/The	478,673
10	DePrince Race & Zollo Inc	414,115
11	Wells Fargo & Co	333,763
12	CWA Asset Management Group LLC	319,678
13	State Street Corp	224,165
14	Logan Capital Management Inc	223,703
15	Lititz Mutual Insurance Co	200,001
16	Geode Capital Management LLC	186,494
17	Bridgeway Capital Management Inc	173,100
18	Northern Trust Corp	140,294
19	Janney Montgomery Scott LLC	125,066
20	Wagner Daniel J	76,909
21	Prudential Financial Inc	75,248
22	BANK OF NEW YORK MELLON CORP/THE	74,712
23	Charles Schwab Corp/The	68,669
24	Old Republic Insurance Co	65,000
25	Franklin Mutual Insurance Co	64.448



SUPPLEMENTAL INFORMATION





(1) Because of the different relative voting power of the Company's Class A common stock and Class B common stock, public stockholders hold approximately 28% of the aggregate voting power of the Class A common stock and the Class B common stock. Donegal Mutual holds approximately 72% of the aggregate voting power of the Class A common stock and the Class B common stock.



	Le Mars	Peninsula	Sheboygan	Southern Mutual	Michigan
Year Acquired	2004	2004	2008	2009	2010
Company Type	Mutual	Stock	Mutual	Mutual	Stock
Primary Product Line	Personal	Niche	Personal	Personal	Pers./Comm.
Geographic Focus	Midwest	Mid-Atlantic	Wisconsin	Georgia/ South Carolina	Michigan
Transaction Type	Demutualization	Purchase	Demutualization	Surplus Note	Purchase
Net Premiums Acquired	\$20 million	\$34 million	\$8 million	\$11 million	\$27 million*

* Michigan's direct premiums written were \$105 million in 2010



NET PREMIUMS WRITTEN BY LINE OF BUSINESS (last 3 years by quarter)

(USD in millions)	Q2 19	Q1 19	Q4 18	Q3 18	Q2 18	Q1 18	Q4 17	Q3 17	Q2 17	Q1 17	Q4 16	Q3 16	Q2 16	Q1 16
Personal lines:														
Automobile	\$56.2	\$56.0	\$55.4	\$62.5	\$66.5	\$64.9	\$61.4	\$66.9	\$65.7	\$61.3	\$55.9	\$59.8	\$59.0	\$55.0
Homeowners	32.7	25.0	27.6	34.6	35.1	26.6	29.9	34.2	35.3	25.6	29.4	34.2	33.4	25.9
Other	5.5	5.2	5.5	5.6	5.1	4.8	4.8	4.8	5.4	4.7	4.7	4.7	5.3	4.4
Total personal lines	94.3	86.2	88.5	102.7	106.7	96.3	96.1	105.9	106.4	91.6	90.0	98.7	97.7	85.3
Commercial lines:														
Automobile	31.2	34.3	24.8	25.3	27.9	30.3	23.4	23.2	25.9	26.8	20.6	21.2	23.1	22.9
Workers' compensation	29.0	33.4	24.3	25.0	26.6	33.1	23.9	24.8	27.7	33.5	24.9	24.3	28.2	31.0
Commercial multi-peril	35.5	37.8	27.5	28.1	29.7	32.2	26.0	26.4	28.0	30.0	24.2	25.4	26.6	28.5
Other	7.7	8.1	3.2	3.4	5.1	3.4	2.0	2.2	2.8	2.6	2.1	2.3	2.6	2.4
Total commercial lines	103.5	113.7	79.8	81.8	89.3	99.0	75.3	76.6	84.4	92.9	71.8	73.2	80.5	84.8
Total net premiums written	\$197.8	\$199.9	\$168.3	184.5	\$196.0	\$195.3	\$171.4	\$182.5	\$190.8	\$184.5	\$161.8	\$171.9	\$178.2	\$170.1



(in percentages)	Q2 19	Q1 19	Q4 18	Q3 18	Q2 18	Q1 18	Q4 17	Q3 17	Q2 17	Q1 17	Q4 16	Q3 16	Q2 16	Q1 16
Statutory combined ratios:														
Personal lines	108.5	97.8	118.9	111.4	110.3	116.1	109.3	107.5	114.1	104.0	107.5	103.6	100.2	95.6
Commercial lines	92.9	96.4	101.3	97.5	97.5	119.8	98.8	86.9	92.8	94.4	91.9	94.3	88.5	88.0
Total lines	100.7	97.1	110.7	105.2	104.5	117.6	104.6	98.2	104.5	99.6	100.4	99.5	95.0	92.1
GAAP combined ratios (total lines):														
Loss ratio (non-weather)	60.7	60.4	70.3	63.7	63.6	78.6	69.0	54.2	61.6	59.3	62.8	59.6	56.8	55.9
Loss ratio (weather-related)	9.0	5.1	6.7	11.3	9.5	7.5	3.0	10.3	11.5	8.4	4.3	7.0	6.9	4.4
Expense ratio	31.3	32.6	32.5	29.6	31.8	32.5	31.9	34.3	32.6	33.2	32.4	33.5	32.8	33.2
Dividend ratio	1.0	1.2	1.0	0.6	0.7	0.7	0.9	0.8	0.7	0.5	1.0	0.7	0.5	0.5
Combined ratio	102.0	99.3	110.5	105.2	105.6	119.3	104.8	99.6	106.4	101.4	100.5	100.8	97.0	94.0
GAAP supplemental ratios:														
Fire losses greater than \$50,000	3.3	3.5	2.5	2.5	3.6	5.3	4.3	4.4	4.3	3.5	4.4	4.0	2.3	3.7
Development on prior year loss reserves	(1.5)	(2.1)	3.6	1.4	-	14.7	-	(1.9)	3.3	1.5	0.5	(1.0)	2.3	-

